PRACTICAL EMERGENCY MANAGEMENT




Healthy Employees build Resilient Organizations

COL REGAN P SHABLOSKI, D.O., FAOCOPM, FACOFP



ACKNOWLEDGEMENT



- I have always been a _____ Magnet
- I admit it/I work with it/ I embrace it.
- Hence, I do what I do because of this fact




AN EXAMPLE FOR OUR LOCAL REGION






AN EXAMPLE FROM OUR LOCAL REGION





AN EXAMPLE FROM OUR LOCAL REGION



WHY AM I SHOWING YOU THESE IMAGES?





A BRIEF VALIDATION OF MY CREDENTIALS





CIVILIAN & MILITARY





SCOPE OF PRACTICE

- I define myself as an EMERGENCY SERVICES PHYSICIAN/PROFESSIONAL
- Races/Fairs/Community Celebrations
- Concerts/Demonstrations/Protests
- Local/State/Federal/International
- POTUS/Ambassadors/Consulate's/The Gs(3,5,20)
- Nursing Homes/Hospitals/ City/County / State Levels



THE TRUTH BEHIND THE IMAGE

• IT IS NOT ALL FUN AND GAMES—MOSTLY HOURS OF LACK LUSTER INTEL BRIEFINGS AND PLANNING





GOALS for Our Interactional Period

- the participant will be able to apply the principles of the all-hazards approach to risk assessment to:
 - Social Functions
 - **Office Functions**
 - Personal Life/Events
- The Participant will be able to develop a scaled Hazard Vulnerability Analysis to the settings of:
 - **Office Practice**
 - Small Social Functions
 - Personal Life Events
- The Participant will be able to apply the principles of pre-planning to situations of general daily practice and life events.
- The participant will be able to self-identify their level of preparedness/readiness to the items mentioned on their individual Threat and Hazard Identification and Risk Assessment



Agenda for our Interactional Period

- General Concepts of Emergency Management
- Review of Threat and Hazard Identification and Risk Assessment
- Review of Hazard Mitigation Plan
- Practical Exercises
- Some Tricks of the Trade from the Field Operative side of the house



Who Knows What The Operational Objectives Always are?







The Objectives are always!

- The Preservation of LIFE!
- The Stabilization of the Scene/Event
- Resumption of Government
- Resumption of Economy





Emergency Management Principles That Can Be Used In Everyday Life/Events







THIRA Principles

- 1. Identify the Threats and Hazards of Concern.
- 2. Give the Threats and Hazards Context.
- 3. Examine the Core Capabilities Using the Threats and Hazards.
- 4. Set Capability Targets.
- 5. Apply the Results.



THE DEBATE







Threat and Hazard Types

- Natural Acts/ Events
 - Hurricanes
 - Tornadoes
 - Epidemics
- Technological
 - System Failures
 - Accidents
- Human Caused
 - Actual
 - Threatened





Threat and Hazard Types

Where can I find/gather intel on threats and hazards

- Existing assessments
- Historical data
- Neighbors
- Own analysis
- Online data (Vet the Source)





Giving the Threats and Hazards Context

- Greatest Concern(based on probability analysis) is the primary focus
- Anticipate how the Threat or Hazard can affect your operations.
- Consider multiple Threats and Hazards occurring simultaneously
- Consider the cascading of effects of a Threat or Hazard





Giving the Threats and Hazards Context

- Show how a Threat or Hazard can affect your operation by giving thought to:
 - When might a Threat or Hazard occur
 - Time of Day
 - Time of year/season
 - Where might a Threat or Hazard occur
 - Populated versus Rural
 - Industrial area
 - Schools
 - Highways
 - What are the conditions that would escalate the level of greatest concern for my operation.




Examine the Core Capabilities using the Threats and Hazards



Our primary focus is on 5 Areas of Consideration Prevention Protection Mitigation Response Recovery



Examine the Core Capabilities using the Threats and Hazards



So how do we really do this

Planning

Public Information/Warning

Operational Coordination Assessment Adaption Execution Recovery



What is our Desired Outcome

- •The Preservation of LIFE!
- •The Stabilization of the Scene/Event
- Resumption of Government
- Resumption of Economy



What is our Desired Outcome

- The Desired Outcome is ALWAYS MISSION COMPLETION WITH MINIMAL ALTERATION TO INITIAL OBJECTIVES
 - MININIMAL IMPACT ON TIMELINE
 - MINIMAL IMPACT ON EXPENSE
 - MINIMAL IMPACT ON CONCURRENT OPERATIONS/EVENTS



Examine the Core Capabilities using the Threats and Hazards

- When Considering the Estimated Impacts
 - Look at each Threat and Hazard
 - Determine the impact on the operation via core capabilities
 - Consider the impact of the Hazard or Threat on the operational areas/ mission





Develop Capability Targets



Capability targets are based on the greatest impact in conjunction with the desired outcomes.

Example: if a family picnic is planned for the afternoon hours only and there will be 50 individuals attending that will need feeding, our target capability would be to feed 50 people in 2 hours time.



Application of the Threats and Hazards Identification and Risk Assessment



Once we have identified our Threats and Hazards, we need to move into risk management mode Do you need to add to your assets? Do you just need to sustain your manning, or do you need to supplement it?



Hazard Mitigation Plan

- Based upon the THIRA, develop plans to mitigate each Threat and Hazard identified.
 - Initially treat each Threat as a freestanding event
 - Concurrent event plan
 - Cascading event plan
- Plans are no good if no one knows what they are—PUBLISH THEM!!
 - Depending on the operation this could be verbal or written
 - Practice these plans
 - Tabletop
 - Walk through
 - Full Exercise



What are the Benefits of Applying THIRA



Planning

Strategic planning and resource allocation Mitigation Project Development and resource

management

Risk Reduction

Training

Build scenarios based on THIRA Write exercises and develop training based on the Threats and Hazards with the Mission Goals in Mind




The Application of THIRA and & HMP



Leads to Mission Accomplishment. Risk Reduction. Reduction of Costs of Untoward Events. Reduction in Daily Life/Economy Disruption. Customer Satisfaction.



Continually Assess/Plan/Train/Perform



Review the THIRA at Least Annually May be more frequently depending on events that occur. Include all parties involved in the **THIRA process. Adjust your Hazard Mitigation Plan** as needed based on the new THIRA. **Communicate your THIRA and** Hazard Mitigation Plan to all parties always.



Exercise/Application/Review






Exercise #1 Papa Babysits






Exercise #2 Your Workplace





Exercise #3 A Small Gathering of People





Emergency Management/Emergency Planning is not a one and done!!!

Emergency plan

All staff members should have specific assigned duties

- Contingency plans should be in place in case a staff member is absent
- All staff members should receive appropriated training in the management of medical emergencies.
- All clinical staff members should be trained in Basic Life Support system for health care providers.
- The dental office should be Equipped with emergency equipment and the supplies should be appropriate for that practice
- Emergency drills should be conducted at least quarterly.
 - Emergency telephone numbers should be placed prominently near each telephone.
 - Oxygen tanks and oxygen delivery system should be checked regularly; other emergency respiratory support equipment should be present; in a good working order and located according to the emergency plan.
 - All medical emergency medications should be checked and replacements should be ordered for specific drugs before their expiratory dates.

One staff member should be assigned the task of ensuring that the above



Do you Carry a Medical Kit?





Mission Dependent Scope of the mission Number of individuals attending Duration **Commercial Kits** Quick and Easy Answer to a need— Maybe.... Often receive a lot of FLUFF items that will expire and never be used Individualized Adapted to the event **Requires Frequent Mission based upgrades**



Do you have a CRASH CART?



Mission Dependent Scope of the mission Number of individuals attending Duration—has this changed in the last 2 years? **Commercial Kits** Quick and Easy Answer to a need— Maybe.... Often receive a lot of FLUFF items that will expire and never be used Individualized Adapted to the event **Requires Frequent Mission based** upgrades—how fast can those be implemented?



Do you have one of these?






Tricks of the Trade from Voodoo Medics



Always Carry a Nasal Trumpet Always Carry a Turkey Baster Elastic Bandages are the Bomb!! Just like in Mud, a 4x4 will get you out! A Woobie is a must!! A Tourniquet—never leave home with out one! Always bring a Newspaper—never know when it gets slow **Remember INTEL First/Risk Assessment** 2nd/Operations 3rd



Tips from the Voodoo Medics



Always get the best you can Equipment Personnel Intel Know where your #&*@ is at all times Equipment **Operational Area** Personnel

Planning with out training is



Conclusion



Questions Comments Confessions

Thank You.

